#### Lecture 22

# Geosynthetic clay liners and geomembranes

#### **Geosynthetic materials**

Geotextiles – filter fabrics Geogrids – reinforcement materials Geonets – drainage Geomembranes – containment Geosynthetic clay liners – containment Geopipe – buried plastic pipe Geocomposites – combinations of above Geo-Others – specialty products

Source: Koerner, Robert M., 1998. Designing with Geosynthetics, Fourth Edition. Prentice Hall, Upper Saddle River, New Jersey.

#### **Timeline for geosynthetics**

Late 1950s – First use of geotextiles for erosion control

#### 1960s – woven fabrics in use as geotextiles

1968 – First commercial product: needle-punch fabric by Rhone-Poulec Textiles in France

# Late 1970s – First non-woven geotextiles used in US imported from Netherlands

Source: Koerner, Robert M., 1998. Designing with Geosynthetics, Fourth Edition. Prentice Hall, Upper Saddle River, New Jersey.

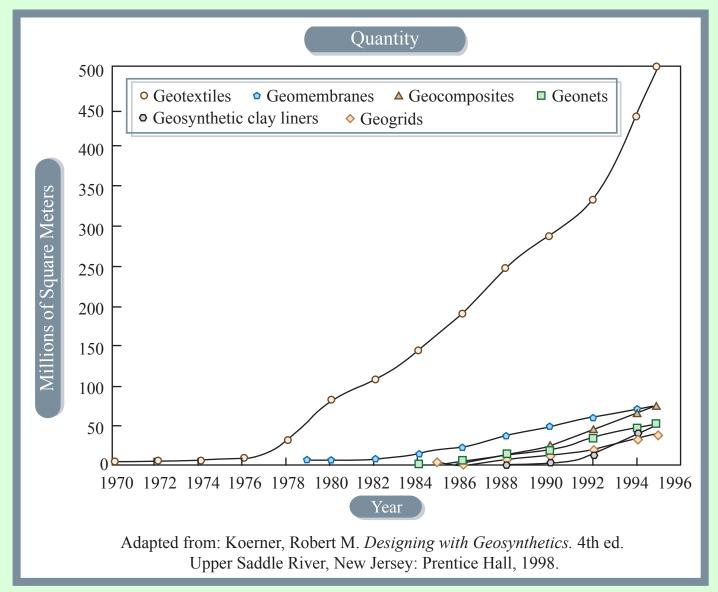
Early historical information from: Hsu-Yeh Huang and Xiao Gao, 1999. Geotextiles. http://trcs.he.utk.edu/textile/nonwovens/Geotextile.html

#### **Geosynthetics - 1967**

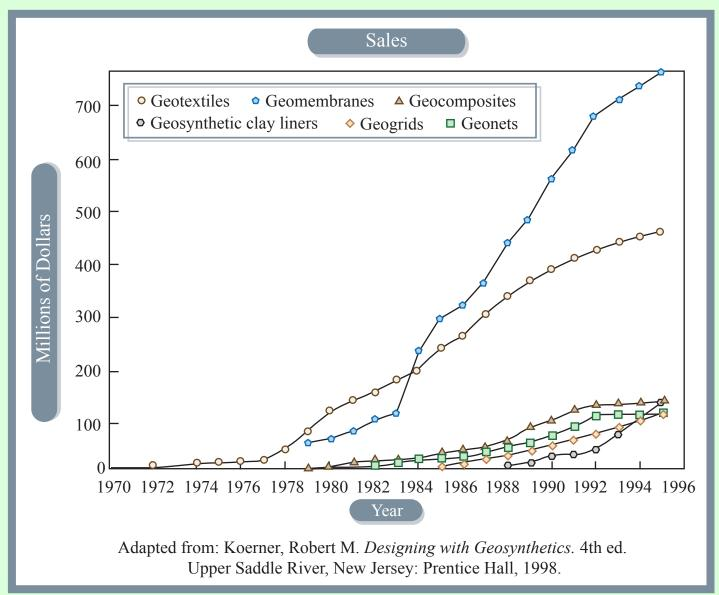
MR. MCQUIRE Ben - I just want to say one word to you - just one word -BFN Yes, sir. MR. MCQUIRE Are you listening? Yes I am. BFN MR. MCQUIRE **Plastics.** Exactly how do you mean? BFN There is a great future in plastics. MR. MCQUIRE Think about it. Will you think about it? Yes, I will. BEN MR. MCQUIRE Okay. Enough said. That's a deal.

"The Graduate" 1967

# Historical growth in geosynthetic market



# Historical growth in geosynthetic market



### **EPA regulations for geosynthetics**

- 1982 RCRA regulations require FMLs
- 1982 single geomembrane
- 1983 double geomembrane
- 1984 primary geomembrane, secondary composite
- 1985 geonet for leachate collection
- 1987 primary composite, secondary composite

# **Composition of geomembranes**

Geomembranes consist of: Polymers (plastics) Fillers **Plasticizers** Carbon black **Additives** Scrim reinforcement

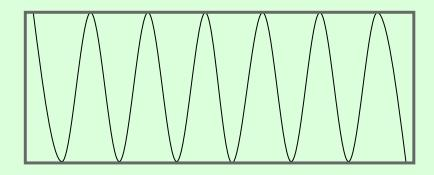
#### **Thermoplastics**

Example: polyvinyl chloride (PVC)

- Thermoplastics soften upon heating and can be molded
- Thermoplastics can be heat welded at seams in the field

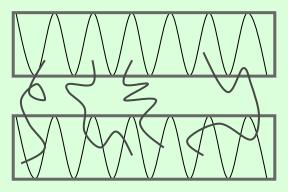
#### **Crystalline thermoplastic**

Also called semicrystalline Examples: HDPE, LDPE, polypropylene Polymeric chains are folded in a crystal lattice Folded chains form lamellae (plate-like crystals)



#### **Crystalline thermoplastic**

Non-crystalline tie-molecules connect lamellae: more tie molecules create more flexibility



Variations in molecular content change stiffness/brittleness

#### **Thermoplastic elastomers**

Examples: chlorinated polyethylene (CPE), chlorosulfonated polyethylene (CSPE, Hypalon)

#### **Elastomers**

Example: butyl rubber

#### **Thermoset plastics**

Rarely used due to lack of good seaming methods

#### **Geomembrane additives**

Additives address these concerns:

**Ultraviolet degradation** – UV radiation breaks polymer chains, make membrane brittle

Swelling – exposure to liquids causes polymers to swell

Oxidative degradation (aging) – oxygen reacts with polymers, makes membrane brittle rather than flexible

Note: this takes 100's of years, accelerated by heat

#### **Geomembrane additives**

Additives address these concerns:
Delamination – Separation of polymer layers
Extractive degradation – Extraction of particular component (such as plasticizer) from polymer
Chemical degradation – Reaction of leachate components or organic chemicals with liner

# **Composition of geomembranes**

#### Other components:

- Fillers small mineral particles to reduce cost and increase stiffness
- Carbon black increases stiffness and retards UV degradation
- Plasticizers increases flexibility
- Scrim reinforcement embedded nylon or polyester fiber to increase strength, reduce tears and punctures

# **Composition of geomembranes**

#### Other components:

- Fungicides and biocides prevent fungal or bacterial attack
- Antioxidants reduce oxidative degradation

### **Geomembrane manufacturing**

Extrusion – molten polymer is extruded in a nonreinforced sheet

- Spreading coating of fabric with polymer
- Calendering heated polymer passed through series of rollers
  - Sometimes with two sheets or with scrims

# **High-density polyethylene (HDPE)**

Н

н

н

Н

#### Semicrystalline thermoplastic

Typical content:

97% polyethylene

3% carbon black (for UV resistance)

traces (up to 1%) of stabilizers and antioxidants

Extruded

#### Properties:

Most chemical resistant liner material

Low permeability

UV resistant (especially with carbon black and antioxidants)

30 mil to 140 mils thick

Most widely used geomembrane

# Linear low-density polyethylene (LLDPE)

Also called very flexible polyethylene (VFPE)

More flexible than HPDE – used for non-uniform surfaces such as lagoons, pond liners, landfill caps

Semicrystalline thermoplastic

Extruded

Properties:

Withstands tension, high elongation capability

Puncture and stress-crack resistant

Good chemical resistance

Low permeability

Good UV resistance

40 to 100 mils thick

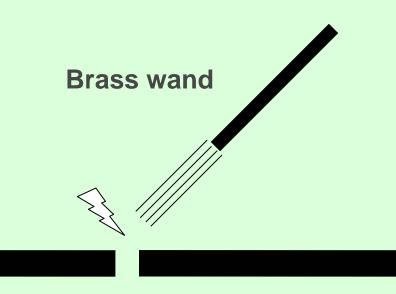
### **Coextruded HDPE and LLDPE**

- Example: HDPE/LLDPE/HDPE
  - 10-20% of thickness from HDPE for chemical resistance
  - LLDPE for flexibility
- Not a laminate—molten polyethylene bonds at molecular level
- Applications:
  - White/black coex for exposed geomembranes (white side to sun to reduce temperature)

#### **Coextruded HDPE and LLDPE**

High/low carbon coex – high-carbon layer can carry an electrical current

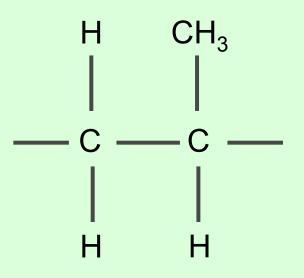
Electrical charge is applied to high-carbon layer on underside – brass wand brushed on surface will spark at any holes:



**Electrically charged layer** 

# Flexible polypropylene (fPP)

Usually scrim-reinforced for high tensile strength (fPP-R) 36 or 45 mils thick Used for floating covers on surface impoundments, other high stress applications Good chemical, UV resistance



# Polyvinyl chloride (PVC)

One of earliest geomembranes

Typical mix: 35% resin, 30% plasticizer, 25% filler, 5-10% pigment, 2-3% additives

**Properties:** 

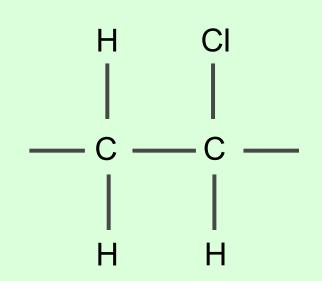
Good puncture resistance

Very good chemical resistance

Poor UV resistance

**Excellent flexibility** 

Easiest material to install, easier seam formation using solvents Low cost



#### Chlorosulphonated polyethylene (CSPE) (Hypalon)

- Thermoplastic elastomer polymers cross-linked with sulphur compounds
- Always scrim reinforced (CSPE-R)
- Also an early geomembrane
- Used for exposed conditions like floating covers and uncovered waste liners due to UV resistance
- Thermoplastic initially polymers crosslink over time and become thermoset

## Chlorosulphonated polyethylene (CSPE) (Hypalon)

#### **Properties:**

- Very good chemical resistance (except aromatic hydrocarbons)
- Excellent UV and temperature resistance
- Fair to good tear, puncture resistance
- Solvent or thermal seam
- 36 or 45 mils thick

#### Butyl rubber and ethylene-propylene rubber (EPDM)

Good resistance to UV, oxidation Good temperature performance Low strength (butyl rubber), high strength (EPDM)

Poor chemical resistance, difficult to seam

# **Geomembrane testing methods**

Variety of physical and chemical tests to evaluate materials ASTM methods for:

Tensile strength (ASTM D638)

Tear resistance (ASTM D1004)

Puncture resistance (ASTM D4833)

Low-temperature brittleness (ASTM D746)

Stress crack resistance (ASTM D1693)

Permeability

Carbon black content and diffusion (ASTM D1603 and D2663)

Accelerated heat aging (ASTM D573, D1349)

Density (ASTM D1505 or D792)

Melt flow index (ASTM D1238)

Thickness (ASTM D5199)

Ply adhesion (ASTM D413)

#### Geomembrane stress-strain

Source: U.S. EPA, 1994. Seminar Publication: Design, Operation, and Closure of Municipal Solid Waste Landfills. Report Number EPA/625/R-94/008. Center for Environmental Research Information, U.S. Environmental Protection Agency, Cincinnati, Ohio. September 1994.

(http://www.epa.gov/ORD/NRMRL/Pubs/1994/6 25R94008.pdf)

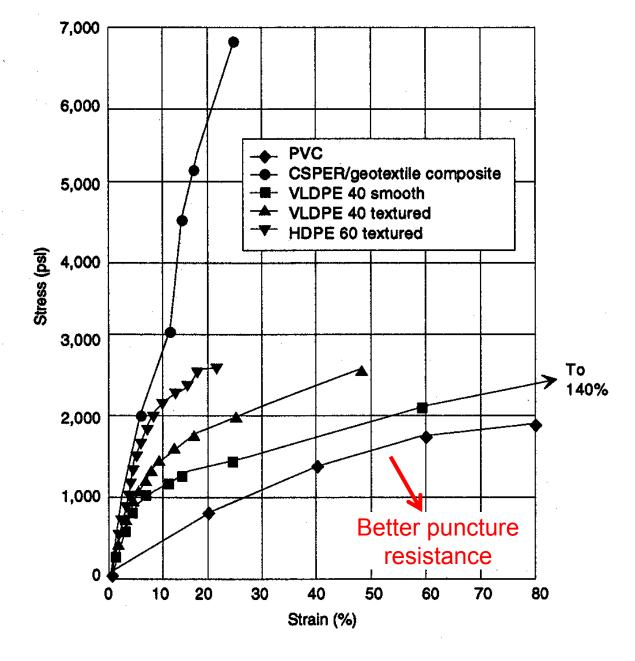


Figure 7-2. Multiaxial stress vs. strain for five geomembrane materials (Frobel, 1991).

#### **Liner leakage**

Permeation – some water will permeate geomembranes, but mechanism is not well understood – believed to occur at molecular level

Permeability of geomembranes is so low that there is question as to applicability of Darcy's law

K ≈ 10<sup>-12</sup> cm/s

Usually negligible source of leakage

#### Liner leakage

Pinholes – defined as holes with diameter less than liner thickness

- Originate in manufacturing
- Usually negligible source of leakage

#### **Liner leakage**

Holes – openings with diameter greater than liner thickness

- Sources:
  - defective seams
  - seam failures
  - punctures
  - construction damage

Gases and organic chemicals also can permeate liners

#### Water vapor permeation

Polymer	Thickness (mm)	Transmission (g/m²/day)
PVC	0.28	4.4
PVC	0.52	2.9
PVC	0.76	1.8
CSPE	0.89	0.44
HDPE	0.80	0.017
HDPE	2.44	0.006

Source: Koerner, Robert M., 1998. Designing with Geosynthetics, Fourth Edition. Prentice Hall, Upper Saddle River, New Jersey.

#### Solvent vapor permeation of 0.8 mm HDPE

Solvent	Transmission rate (g/m²/day)	
Water vapor	0.017	
Methyl alcohol	0.16	
Acetone	0.56	
Cyclohexane	11.7	
Xylene	21.6	
Chloroform	54.8	

Source: Koerner, Robert M., 1998. Designing with Geosynthetics, Fourth Edition. Prentice Hall, Upper Saddle River, New Jersey. P. 423.

#### Summary of most common geomembrane materials

Property	HDPE	CSPE	PVC
Heat resistance	<b>↑</b> ↑↑↑	$\uparrow \uparrow \uparrow \uparrow \uparrow$	$\downarrow$
Microbial resistance	<b>↑</b> ↑↑	$\uparrow \uparrow$	?
Chemical resistance	<b>↑</b> ↑ <b>↑</b> ↑	<b>↑</b> ↑↑	<b>↑</b> ↑↑
UV resistance		<b>↑</b> ↑↑↑	$\downarrow$
Puncture resistance	↑ to ↑↑	<b>↑ to ↑</b> ↑	^↑
Ease of placement	↑	$\uparrow \uparrow$	$\uparrow \uparrow \uparrow$
Cost	Moderate	High	Low
Tensile strength	<b>↑</b> ↑↑↑	?	$\uparrow \uparrow \uparrow$
Cold weather problems		^↑	↓

Source: McBean, E. A., F. A. Rovers, and G. J. Farquhar, 1995. *Solid Waste Landfill Engineering and Design*. Prentice Hall PTR, Upper Saddle River, New Jersey.

#### **Geomembrane and Geosynthentic**



Source: Fernald Environmental Management Project, undated. On Site Disposal Facility (OSDF), August 2002 Photo Tour. Fernald Environmental Management Project. Fernald, OH. <u>http://www.fernald.gov/VImages/PhotoTour/2002/Aug02/pages/6319-D3684.htm</u>. Accessed February 26, 2003.

# **Seaming of geomembranes**

Sheets of geomembrane must be joined at edges—i.e., seams Methods: Thermal seaming Extrusion or fusion seaming Chemical seaming Mechanical seaming

# **Thermal seaming**

Works with thermoplastic geomembranes only (including crystalline thermoplastic)

- Techniques:
- Hot wedge (or knife)
  - used for long seams
  - requires 4- to 6-inch overlap
  - traveling vehicle moves along seam, heating top and bottom membrane

## Hot wedge seam welding

See Fig. 17.6 in: Qian, X., R. M. Koerner, and D. H. Gray, 2002. *Geotechnical Aspects of Landfill Design and Construction*. Prentice Hall, Upper Saddle River, New Jersey.

## **Thermal seaming**

Hot-knife seaming with double track weld creates air pocket for non-destructive testing:



Hot air bonding Dielectric bonding (not a field technique)

# **Extrusion or fusion welding**

#### Used with HDPE

# Welder extrudes a ribbon of melted HDPE (extrudate)

- Used for patches
- Usually pre-heat pieces to be joined so that membrane will also melt and fuse with extrudate

#### **Extrusion welder**

See Fig. 17.5 in: Qian, X., R. M. Koerner, and D. H. Gray, 2002. *Geotechnical Aspects of Landfill Design and Construction*. Prentice Hall, Upper Saddle River, New Jersey.

# **Extrusion welding gun**

See images at: <u>http://www.demtech.net/</u>. Demtech Services, Inc., 2001. PRO - X, High output extrusion gun for production welding of geomembranes and rigid thermoplastics. Demtech Services, Inc., Diamond Springs, California. Accessed April 30, 2003.

# **Other seaming methods**

- Chemical seaming
  - Cement
  - Solvent
  - Vulcanizing adhesive
- Mechanical methods
  - Tape necessary for thermoplastics Sewing

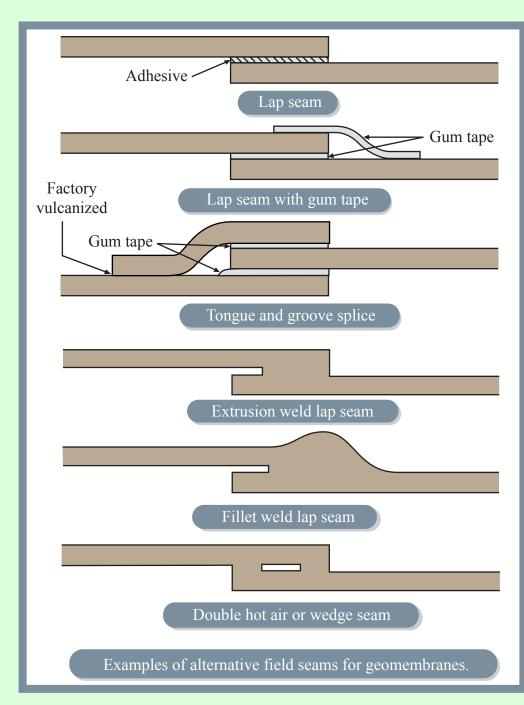
## **Solvent seaming**

See images at: <u>http://www.geomembrane.com/TechInfo/ChemWeld.htm</u>. EPI, undated. Chemical Fusion Welding. Environmental Protection, Inc., Mancelona, Michigan. Accessed April 30, 2003.

## **Adhesive seaming**

See images at: <u>http://www.geomembrane.com/TechInfo/Adhesive.htm</u>. EPI, undated. Adhesive Seaming. Environmental Protection, Inc., Mancelona, Michigan. Accessed April 30, 2003.

## **Geomembrane seam alternatives**



# **Special seaming considerations**

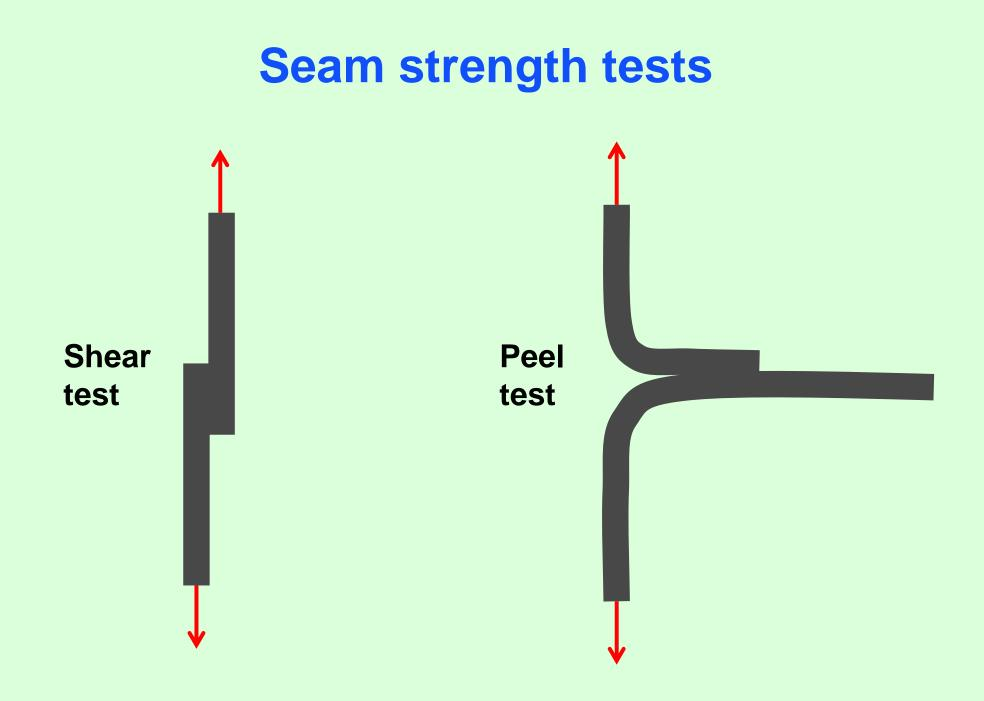
- "Fishmouths" wrinkles perpendicular to seam Should be cut along wrinkle ridge, welded, and then
  - patched over
- Cold weather and hot weather compromises seam quality
- Rain or fog seams should be free of moisture and clean

## **Seam testing**

Trial welds - welding of scrap pieces of membrane followed by destructive testing of three 1-inch wide samples

Field tests:

- Seam tests
- Vacuum tests
- Destructive tests



#### **Seam tests**

- Used on double-track welds:
- Seal both ends with air injection needle welded in
- Pressurize void between dual-track welds to 24 to 35 psi
- Pressure should remain stable, indicating no leaks
- Cut end opposite needle void should depressurize, demonstrating no blockage of channel

#### **Seam testing**

See image at: <u>http://www.geomembrane.com/Testing/airtest.htm</u>. EPI, undated. Air Channel Testing PVC Geomembrane Thermal Welds. Environmental Protection, Inc., Mancelona, Michigan. Accessed April 30, 2003.

#### Vacuum tests

Vacuum box with gasket, viewing window Soapy solution applied to seam Vacuum box placed on top, depressurized If seam leaks, bubbles will be apparent

#### Vacuum box

See image at: <u>http://www.ce.vt.edu/program\_areas/environmental/teach/gwprimer/landfill/liner.html</u>. Yack, J. and E.J. O'Neill, 1998. Protective Liner Uses and Landfill Application. Groundwater Pollution Primer, CE 4594: Soil and Groundwater Pollution, Civil Engineering Department, Virginia Technical Institute and State University, Blacksburg, Virginia. Accessed April 30, 2003.

#### **Destructive tests**

- Approximately one test per 500 feet of seam Patch of seam cut out, ten 1-inch samples created
- Samples shear tested in lab any failure of weld is a seam failure
- Keep number of tests to minimum locations of samples must be patched

# **Geosynthetic clay liners**

Layer of clay between two geotextiles or glued to geomembrane

Manufactured with bentonite:

- Bentonite clay (sodium bentonite in US, calcium bentonite elsewhere)
- Bentonite has a thick double layers and high swelling capacity
- Water is adsorbed until crystal sheets dissociate and form a gel with thixotropic properties
- Thixotropic = becoming liquid when disturbed
- $K = 10^{-9} \text{ cm/sec}$

Produced in 4 to 5 meter panels, 20 to 60 meters long

## **GCL** installation in Bourne landfill

See image at: <u>http://www.townofbourne.com/Town%20Offices/ISWM/Phase3.htm</u>. Department of Integrated Solid Waste Management (ISWM), Town of Bourne, May 2002. Landfill Liner Construction System: Phase 3. Department of Integrated Solid Waste Management (ISWM), Town of Bourne. Bourne, MA.

## **Forms of GCLs**

Geotextile encased – sandwich of geotextile – clay – geotextile

Adhesive bonded: clay is mixture of clay and adhesive to hold sandwich together

Example: Claymax 200R, Claymax 600CL

Stitch-bonded – held together with parallel rows of stitches Example: Claymax 500SP

Needle-punch – held together with fibers punched through, sometimes bonded to geotextile

Example: Bentomat, Bentofix

Geomembrane-supported – sandwich of clay and geomembrane

Held together by adhesive mixed into clay

Example: Gundseal

## **Seaming GCLs**

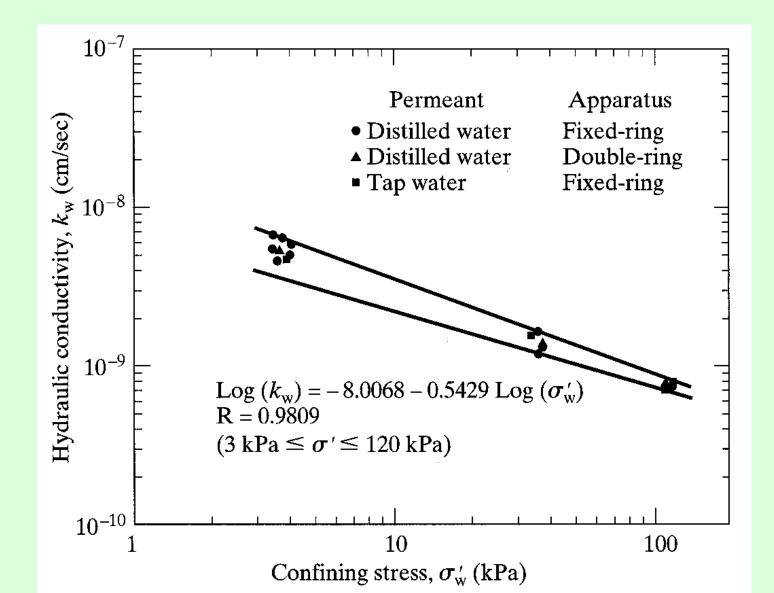
Bentonite swelling seals GCLs

- Many types self-seal at overlaps; for some types, extra bentonite is applied to overlap
- GCLs need to be covered quickly to prevent rapid hydration and uneven swelling and self-sealing

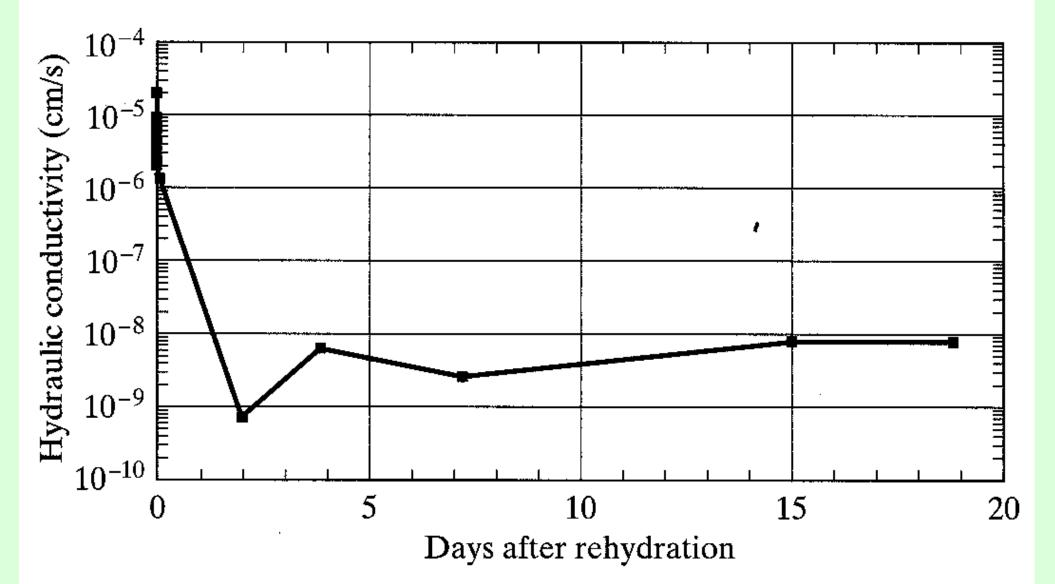
# Hydraulic conductivity of GCLs

- Increases with increasing compression (up to order of magnitude)
- Desiccation increases K K recovers upon rehydration
- K relatively insensitive to freeze-thaw
- If permeated by organic liquid prior to hydration, bentonite does not hydrate and swell and therefore does not achieve low K

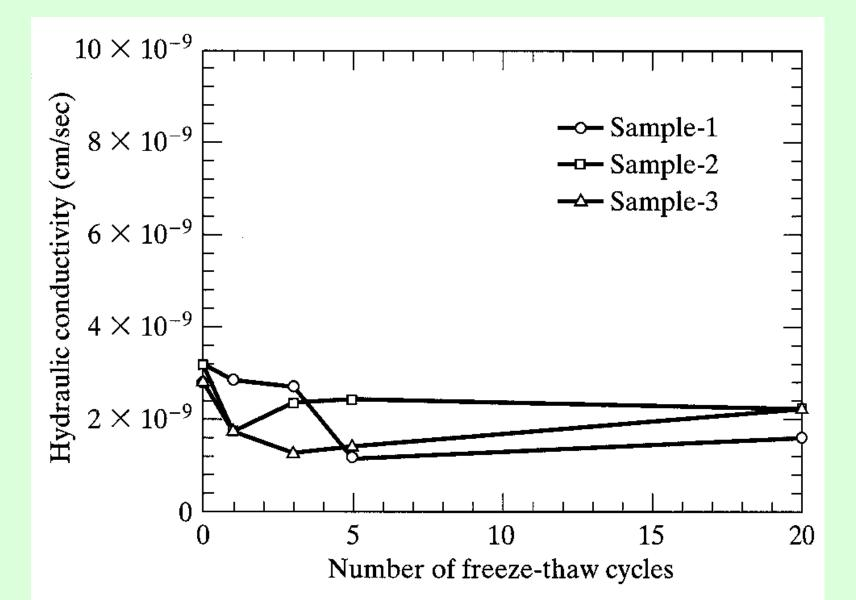
## **GCL** – permeability vs. compression



#### **GCL – permeability recovery**



#### **GCL** – freeze-thaw resistance



# **Advantages of GCLs**

Easier and faster to construct, with lightweight equipment

Simpler QA

Comparable in cost to clay liner

Clay is \$0.50 to \$5.00 per square foot

GCL is \$0.42 to \$0.60 per square foot

Small thickness conserves landfill space

Better freeze-thaw, desiccation resistance

Withstand settlement better than clay liners

## **Disadvantages of GCLs**

Less shear strength Less attenuation capacity Faster diffusive breakthrough Thin GCL more subject to puncture Limited experience